
Livestock Market Outlook

KSU Drought Programming Planning Meeting

Webinar February 12, 2013

James G. Robb
Director
james.robb@lmic.info



29 land Grant Universities:



USDA Members:

ERS

APHIS

GIPSA

NASS

WAOB

AMS

Associate Members:

AFBF

ASI

NCBA

NPB

CME-Group

Canadian Consortium

Noble Foundation

CoBank

TCFA

CWB

TCU

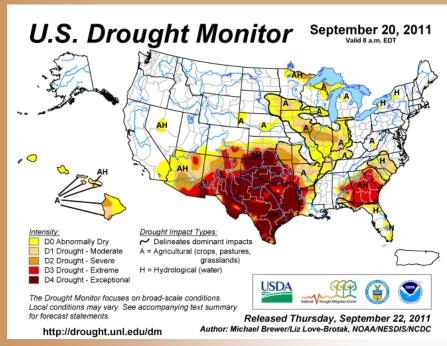
Topics: Markets and Drought ...

- Economic Environment
- Cattle Markets
 - Inventory Numbers
 - Calves
 - Fed Cattle
 - Cull Cows
- More Drought Comments

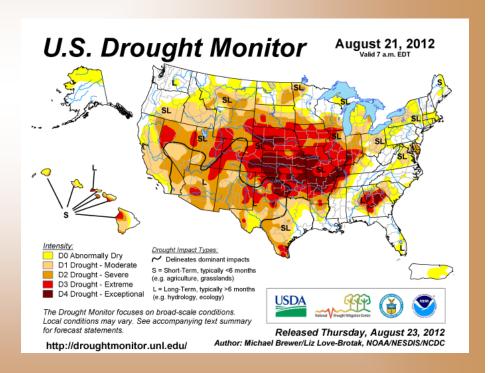
USDA Data Sources – NASS, AMS, FAS, and ERS All Forecasts – LMIC

Economic Environment

- Domestic Consumer Demand has Stabilized and is Slowly Improving for Beef. But Another Recession?
- Foreign Demand Remains Strong has Softened
- Price Volatility Will Continue (Globalization, Ethanol, etc.)
- Market Segmentation Accelerating
- Market Shocks Will Continue (9-11-2001; BSE; 2008 Credit Crisis)
- Economic Incentive to Stabilize and Re-Build Cowherd Overcome by Drought
- Controls Already Set to Reduced Beef Output
- High Feedstuff Price Range Expected to Continue
- Cattle Feeding Red Ink is Current Major Headwind for Calf and Yearling Prices
- Mistakes Are Costly, Sound Business Practices Required
- Agile Firms Will Benefit.... Be Adaptable NOT Adapted

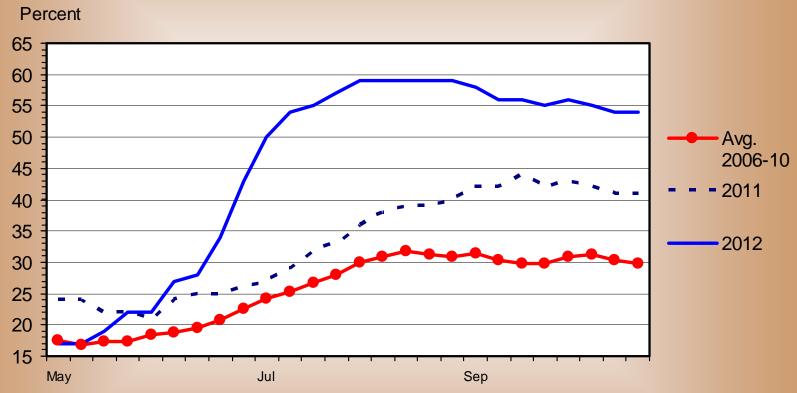


Drought – A Game Changer



US RANGE AND PASTURE CONDITION

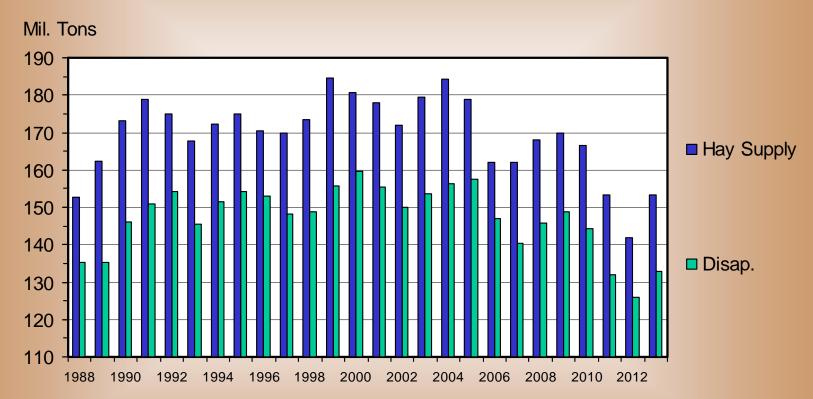
Percent Poor and Very Poor, Weekly



Data Source: USDA-NASS

US ALL HAY SUPPLY & DISAPPEARANCE

Crop Year



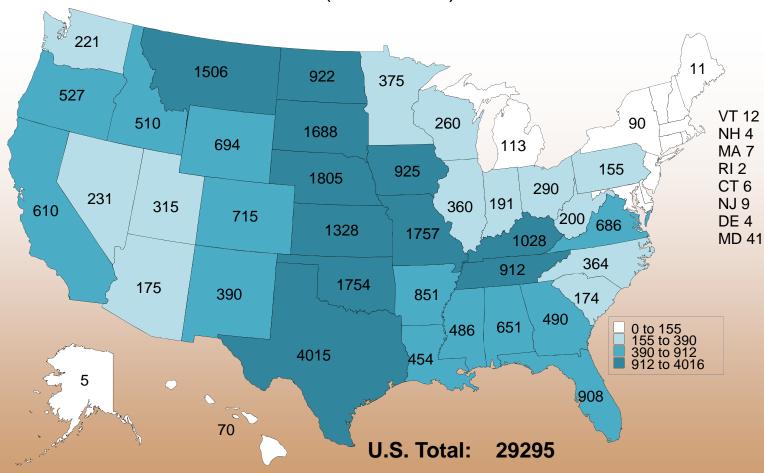
Data Source: USDA-NASS, Forecasts by LMIC





BEEF COWS THAT CALVED JANUARY 1, 2013

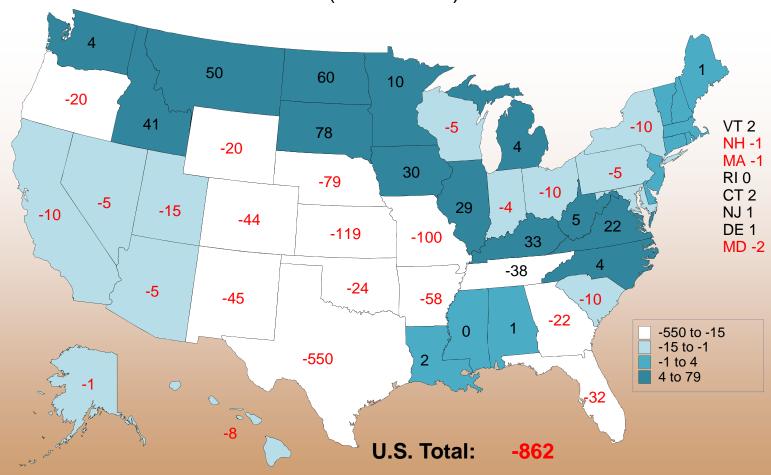
(1000 Head)



Livestock Marketing Information Center Data Source: USDA-NASS

CHANGE IN BEEF COWS NUMBERS JANUARY 1, 2012 TO JANUARY 2013

(1000 Head)



Livestock Marketing Information Center Data Source: USDA-NASS

JANUARY 1 TOTAL COW INVENTORY

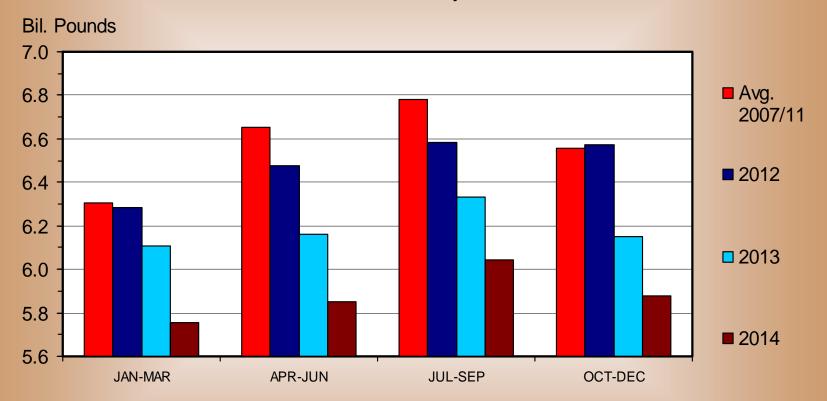
U.S., Annual



Data Source: USDA-NASS, Forecasts by LMIC

COMMERCIAL BEEF PRODUCTION

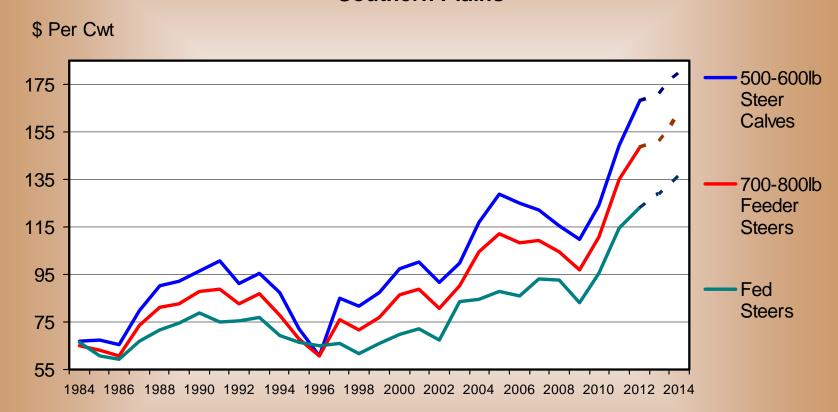
Quarterly



Data Source: USDA-NASS, Forecasts by LMIC

ANNUAL AVERAGE CATTLE PRICES

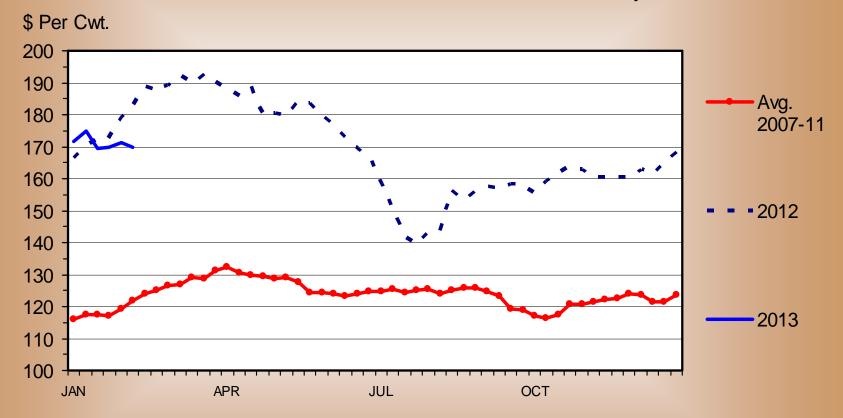
Southern Plains



Data Source: USDA-AMS, Forecasts by LMIC

MED. & LRG. #1 STEER CALF PRICES

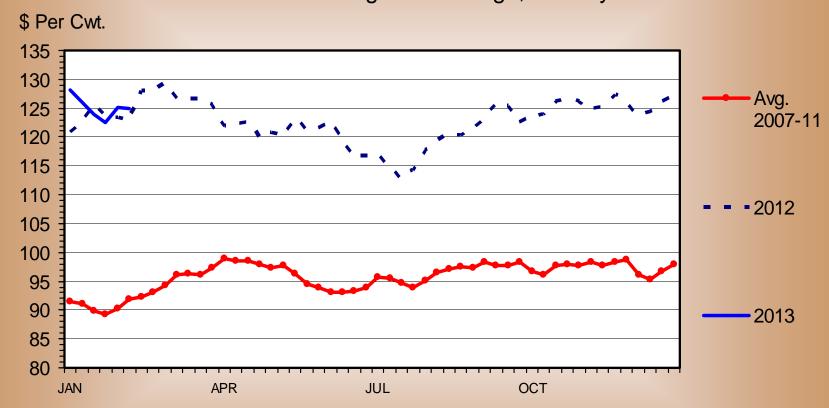
500-600 Pounds, Southern Plains, Weekly



Data Source: USDA-AMS

SLAUGHTER STEER PRICES

5 Market Weighted Average, Weekly



Data Source: USDA-AMS

SLAUGHTER COW PRICES

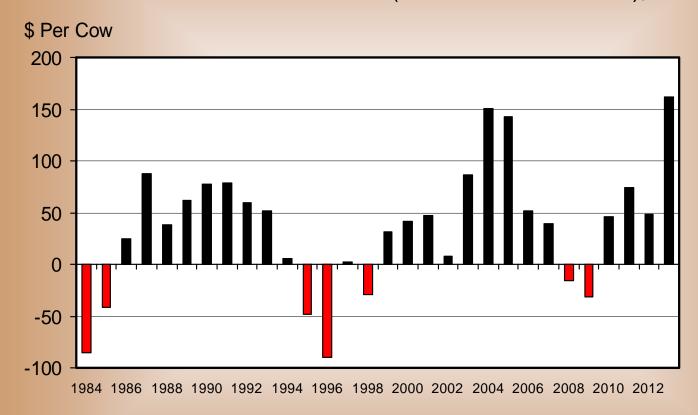
Southern Plains, 85-90% Lean, Weekly



Data Source: USDA-AMS

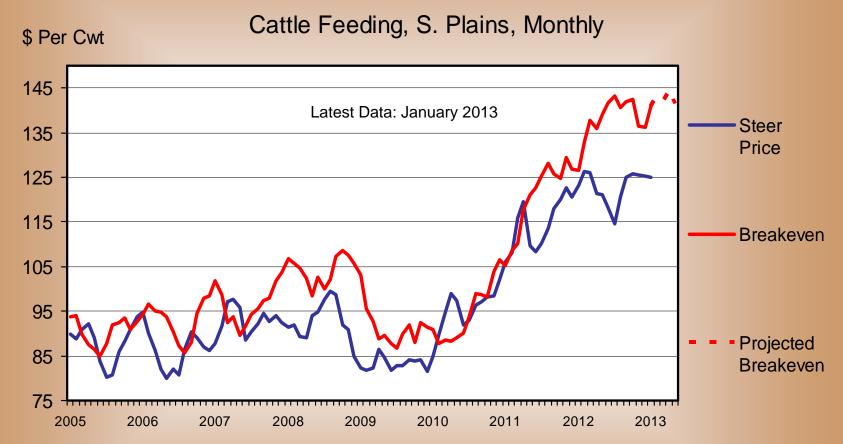
ESTIMATED AVERAGE COW CALF RETURNS

Returns Over Cash Cost (Includes Pasture Rent), Annual



Data Source: USDA-AMS, NASS, Analysis and Forecasts by LMIC

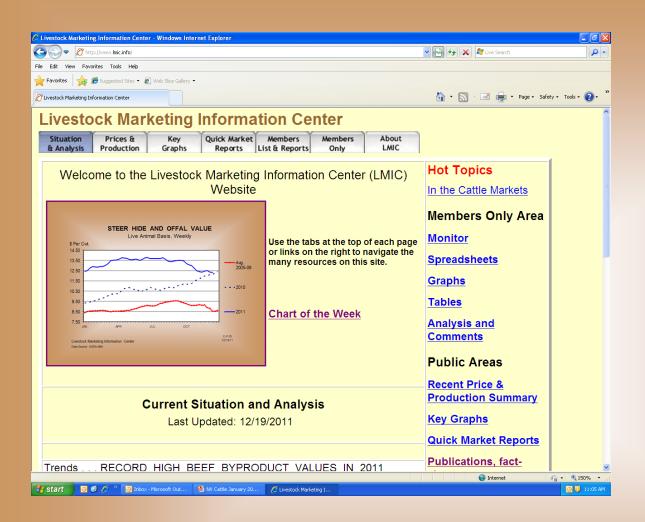
CHOICE STEER PRICE vs BREAKEVEN



Data Source: USDA-AMS, NASS, Analysis and Forecasts by LMIC

More Drought Comments

- Ranch Management is a Sequential Decision-Making Process,
 Especially in a Drought
- Cyclical Aspects of Industry and Prices are Important
- Develop and Share Your Six Month Plan Now
- Update Financial Statements and Review Your Asset Values (Cows Often Still Undervalued)
- Test Purchased and Raised Hay
- Look Outside Normal Region for Hay (Canada)
- Drought Recovery form Both a Resource and Economic Perspective is a Multi-Year Process, Start Planning Recovery
- Federal Income Tax Treatment of Liquidated Breeding Stock: www.ruraltax.org
- Agile Firms Will Benefit.... Be Adaptable NOT Adapted



www.lmic.info

Thank You!